


The Smart Loan Entry Spreadsheet and

Data Dictionary

Loan Entry Loan Booking New Loan Entry On Boarding Loan Setup

HUD-1 SETTLEMENT STATEMENT



Traditional Loan Entry

Paper Centric

Manual Process

Tedious, Time Consuming

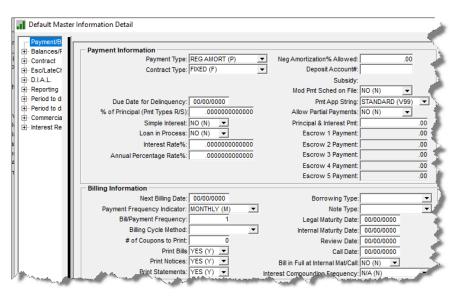
Prone to Errors

Custom Process for Bulk Loan Entry via Interface File

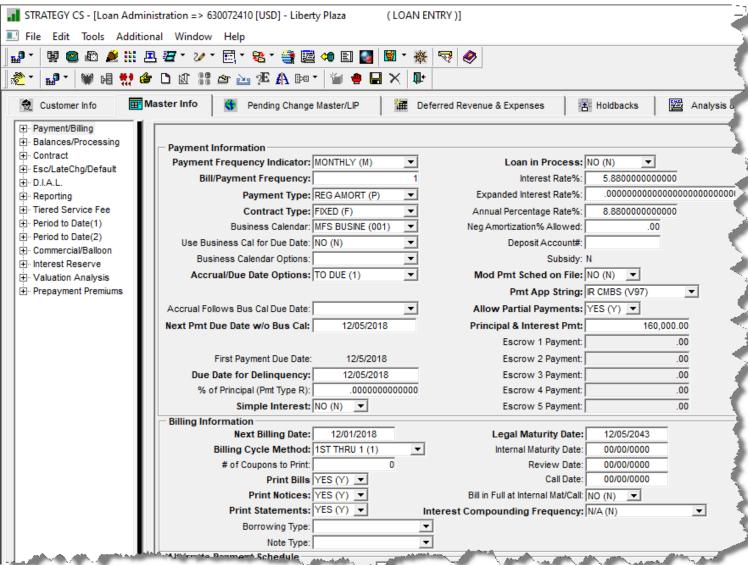


Pending Loans

Account #	Currency Type	Name	Principal Balance	Closing Date	Pass Status Y = Pass P = Passed	Date Passed	Check #	Edit Status
010020137	US DOLLARS (USD)	IA no bcal	125,000,000.00	04/30/2014	Р	05/14/2014		
010030501	US DOLLARS (USD)	zimmerman	10,000,000.00	07/01/2018	P	07/06/2018		PASS
010030517	US DOLLARS (USD)	Karlin & Garv	250,000,000.00	07/01/2018	P	07/06/2018		PASS
090057701	US DOLLARS (USD)	Int comp mth	10,650,000.00	05/01/2014	P	10/08/2014		
090058820	US DOLLARS (USD)	int comp mth	11,500,000.00	05/01/2014	P	10/09/2014		
090059950	US DOLLARS (USD)	int comp q	8,000,000.00	05/01/2014	P	06/06/2014		
090079930	US DOLLARS (USD)	int comp ann	7,000,000.00	05/01/2014	P	06/05/2014		
090079940	US DOLLARS (USD)	int comp an	15,000,000.00	05/01/2014	P	06/06/2014		
090079960	US DOLLARS (USD)	int comp q	12,550,850.00	05/01/2014	P	06/06/2014		
090079970	US DOLLARS (USD)	int comp q	22,000,000.00	05/01/2014	P	10/09/2014		
090085400	US DOLLARS (USD)	int comp mth	10,650,000.00	05/01/2014	P	06/06/2014		
090085500	US DOLLARS (USD)	int comp mth	24,500,000.00	04/30/2014	P	10/09/2014		
090085620	US DOLLARS (USD)	int comp ann	7,775,000.00	05/01/2014	P	10/09/2014		
090085700	US DOLLARS (USD)	int comp ann	10,225,000.00	05/01/2014	P	10/09/2014		
090085800	US DOLLARS (USD)	int comp ann	8,900,000.00	05/01/2014	P	10/09/2014		
090085900	US DOLLARS (USD)	int comp q	11,000,000.00	05/01/2014	P	10/09/2014		
090086100	US DOLLARS (USD)	int comp q	9,575,000.00	05/01/2014	P	10/09/2014		
090086200	US DOLLARS (USD)	int comp q	12,225,500.00	05/01/2014	P	10/09/2014		
150000099	US DOLLARS (USD)	PXR A75 LLC	34,826,665.60	10/09/2018	P	11/26/2018		PASS
150001003	US DOLLARS (USD)	Barrington LL	3,845,450.00	11/01/2018	P	11/05/2018		PASS
150001942	US DOLLARS (USD)	Bartlett Trus	12,550,000.00	11/01/2018	P	11/05/2018		PASS
150001979	US DOLLARS (USD)	Boynton Grp	1,965,000.00	11/01/2018	P	11/05/2018		PASS
150002116	US DOLLARS (USD)	Champion Ind	11,000,000.00	11/01/2018	P	11/05/2018		PASS
150002283	US DOLLARS (USD)	Winston Hold	13,000,000.00	11/01/2018	P	11/05/2018		PASS
150002311	US DOLLARS (USD)	RYT Holdings	11,250,000.00	11/01/2018	Р	11/05/2018		PASS
^450029663	US DOLLARS (APQ),	Gam Holdin	15.00 7.00	11/01/2018。	P.	11/25/2018		PASS.







Why a New Tool to Enter Loans

Leverage Excel's built in Capabilities

- Ease of Use
- Data Validation
- Vast array of external data sources

Simplification

- Efficiency faster and less errors
- Loan Data Collection populating a spreadsheet is easier than manual entry
- Ability to load data by creating product loan profiles
- Better data quality Edits against profiles, data dictionary and validation edits with Microsoft Excel©

New Loan Acquisitions

- Spreadsheet used to populate for bulk upload
- Conversion tool instead of traditional one off conversion programs

The Smart Spreadsheet Tool

We created a Loan Entry Smart Spreadsheet

- Excel® Workbook for loan entry values
- Data is entered into the spreadsheet
 - Manually keying into spreadsheet
 - Copy/paste from another source
 - Leverage Excel's external data sources

Utilize the Mapping Tool to upload the entire workbook at once

Creates the New Loan Entry Files in STRATEGY

New Loan Entry Process

Data is loaded Populate the Loan Loans are **Entry Workbook** populated in New Mapping Tool **Loan Entry Module** Edit, Flag and Pass spreadsheet Loans to Production

How to populate the Workbook



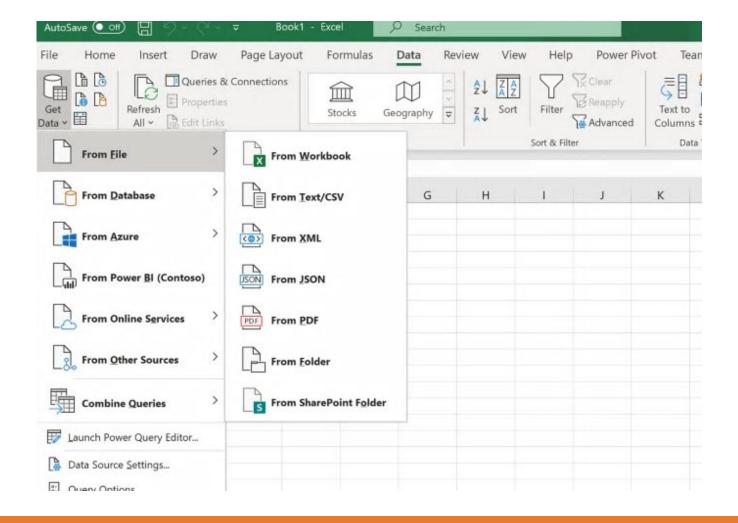
Manual Entry



External Data Source



Other Excel Data



Business Intelligence Tools to Input Data

New Loan Flow

- Enter Data
- Validate
- Fix any errors
- Loans are staged

Workbook

Mapping Tool

- Loan Entry Template
- Uploads data from Workbook

- Loans are populated in New Loan Entry Module
- Run Edits Business validation
- Fix Errors, Flag and Pass Loans

Strategy Loan Entry



DEMONSTRATION

Tips

Don't Delete/Insert Rows/Columns

Formulas are dependent on row/column positions

Deleting cell data is fine

Highlight rows and press the delete key

Copying/pasting rows of data is fine

New Versions of the workbook are frequent

Particularly in the early stages of development

Carefully consider customizations that can't be easily migrated to a new versior

Can copy/paste data between versions of the workbook

Where We are Headed

Streamline new loan boarding process from the mapping tool

Add additional STRATEGY files not currently supported in loan entry

• Examples: Asset Data, GNMA pool information, Assumption, Misc. Information

Download loan entry workbook from MFS Website

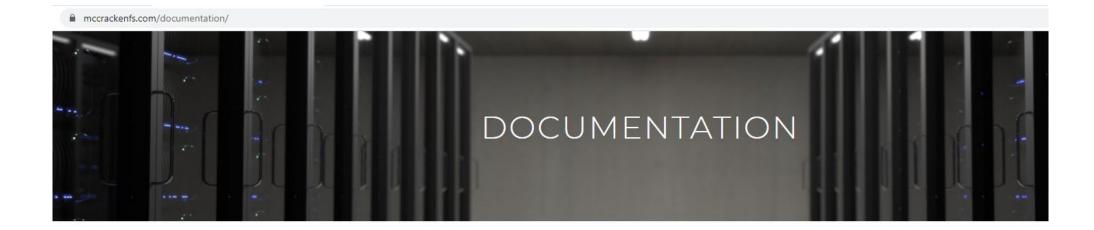
Import loan profiles from existing copies of the Smart Spreadsheet to new copies

Update System Information tables from the Smart Spreadsheet

Incorporate additional business rules in the Smart Spreadsheet



McCracken Data Dictionary



McCracken Support Center

- McCracken University
 - Videos
 - > Webinar Presentations
- > Release Materials
- Customer Conference
- McCracken Advisory Council
- Documents
- > Forum

- + Investor Reporting
- + Insurance Compliance
- Tools
 - Strategy Data Dictionary Release 19E June 2020
- + Customer Conference Presentations
- + Borrower Inquiry
- + Accounting
- + Deferred Payments/Forbearance
- + Adjustable Loans

www.mccrackenfs.com

Support Center

Strategy Help

Elements of the Data Dictionary

The Data Dictionary Sub Committee identified the bolded files as the initial files to be completed for the Data Dictionary. Hyperlinks provided in the Location column will take you to the first field for that file on the Data Dictionary tab.

PMASTR - Loan Master File - Loan admin file containing original and current balances, and loan terms.

Every loan has one PMASTR record. Each loan has a unique Account (or Loan) Number.

File Description

Elements of the Data Dictionary	PNAMADD — Linked Name and Address file. This file represents the association of a Name with an Address. Each combination of Name and Address has a unique Linked Name and Address ID. The file provides foreign keys to the Name File and the Address File and stores a six field formatted address for mailing based on the country stated in the associated Address. The unique Name and Address ID is associated with a loan using the PANAME file.						
Data Dictionary	POESC – Other Escrow – This file contains information about insurance, reserves, PMI, and miscellaneous escrow. Each insurance policy or reserve is identified by the combination of Loan Number, System Escrow Number, and Sequence #. The System Escrow Number identifies what type of record, Insurance(2), Reserves (3), PMI (4) or Miscellaneous (5).	Escrow Processing	2				
	PPROP - Property Record - This file associates a collateral record with a loan record and stores information about that piece of property's relationship to the loan. The combination of the loan number and sequence number make a PPROP record unique. It also carries a foreign key to the Collateral Record. There is one PPROP record for every piece of real estate collateral securing the loan.	Asset Management	2				
	PCCOLLCRE — Collateral Record — This file contains the detailed description of the property. There is one collateral record for each piece of real estate collateral uniquely identified by the Record ID. The Record ID is reference as the PQFKEY1 in the PPROP record to associate the collateral with the Loan.	Asset Management	<u>41</u>				
	PIMST - Investor Master Record - The Investor Master file contains information about a particular investor's						
PMASTR - Loan Master File -Loan admin file containing original and current balances, and loan terms.							
Every loan has one PMASTR record. Each loan has a unique Account (or Loan) Number.							
	Dates, and contains the status code used for processing. The loan number, property sequence number, and tax description sequence number uniquely define each record in the file.		<u>76</u>				
	PARM — Adjustable Loan Information — The Adjustable Loan Information file contains the parameters used to make periodic adjustments to the interest rate and/or principal & interest payment on a loan. Each record reflects the parameters controlling the interest rate review and change, the Principal & Interest Payment review and change, as well as the associated constants and constraints. There is one Adjustable Loan Information record for Master Information record not defined as a fixed rate loan (CMCOT < 'F").	Adjustable Loan_	2				
	PNAME - Name File - The Name file is one of the main components of our Name & Address Directory. It						
	contains the information specific to an entity including the tax id, citizenship information, NAIC codes, and allows for first and last name or company name. A Strategy defines a unique 9 digit ID for each Name record (or entity) entered.	SystemWide Tools 17	<u>56</u>				

Tab

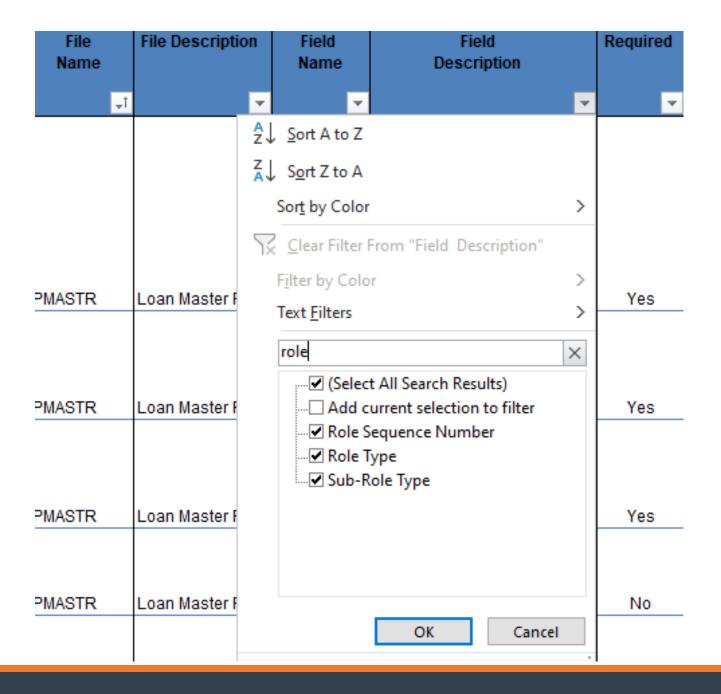
Loan Administration

Release 19E As of June 24, 2020

Data Dictionary - Loan Administration



File Description	Field Name	Field Description	Required	Business Purpose	McCracken Field Comments	System Control Constraints	Entry Type	Field Value Maintenance Type	PINFO TABLE ID	File used for values	Maintenance Screen	Field Name on Screen	Key Field
-	▼	-		·	▼	~	▼	v	~	~	-	-	~
Loan Master File	CML#	LOAN NUMBER	Yes	Unique Account Number for loan. The first 2 numbers are referred to as the Prefix, which must be defined in a PINFO table	Display Only At setup, the account number is entered by the user; the first 2 numbers are referred to as the Prefix which must be defined in PINFO Table 27 - PREFIX DESCRIPTION		Free Form Entry	PINFO - User Maintained	27		N/A	N/A	Yes
Loan Master File	CMBR	BRANCH	Yes		Branch office where loan was originated		Table Driven Entry	PINFO - User Maintained	60		Loan Admin>Master Info Tab>Reporting	Branch Office	
Loan Master File	CMOFF	OFFICER	Yes	Loan Officer assigned to the account	Loan Officer assigned to the account		Table Driven Entry	PINFO - User Maintained	21		Loan Admin>Master Info Tab>Reporting	Officer	
Loan Master File	CMERC	EMPLOYEE RELATIONSHIP	No	Identifies relationship that borrower has with employees of your organization	Identifies relationship that borrower has with employees of your organization		Table Driven	PINFO - User Maintained	20		Loan Admin>Master Info Tab>Reporting	Employee Relationship	
					The original Loan's principal balance. Unless a revolver loan, the principal amount disbursed for this account can never be greater than the value of this						Loan Admin>Master Info		
	Loan Master File Loan Master File Loan Master File	Loan Master File CML# Loan Master File CMBR Loan Master File CMOFF	Loan Master File CML# LOAN NUMBER Loan Master File CMBR BRANCH Loan Master File CMOFF OFFICER	Loan Master File CMBR BRANCH Yes Loan Master File CMOFF OFFICER Yes	Name Description Unique Account Number for loan. The first 2 numbers are referred to as the Prefix, which must be defined in a PINFO table Loan Master File CMBR BRANCH Yes Branch office where loan was originated Loan Master File CMOFF OFFICER Yes account Identifies relationship that borrower has with employees of your	Name Description V V Display Only At setup, the account number for loan. Unique Account Number for loan. The first 2 numbers are referred to as the Prefix, which must be defined in a PINFO table 27 - PREFIX DESCRIPTION Loan Master File CMBR BRANCH Loan Master File CMOFF OFFICER Loan Master File CMOFF OFFICER Loan Master File CMERC Loan Master File CMERC EMPLOYEE RELATIONSHIP Display Only At setup, the account number is entered by the user, the first 2 numbers are referred to as the Prefix, which must be defined in a PINFO Table 27 - PREFIX DESCRIPTION Branch office where loan was originated Branch office where loan was originated Evaluation office where loan was originated to the account identifies relationship that borrower has with employees of your organization The original Loan's principal balance. Unless a revolver loan, the principal amount disbursed for this account can never be	Name Description Unique Account Number for loan. At setup, the account number is entered by the user, the first 2 numbers are referred to as the Prefix, which must be defined in a PINFO table Unique Account Number for loan. At setup, the account number is entered by the user, the first 2 numbers are referred to as the Prefix which must be defined in PINFO Table 27 - PREFIX DESCRIPTION Branch office where loan was originated Unique Account Number for loan. At setup, the account number is entered by the user, the first 2 numbers are referred to as the Prefix which must be defined in PINFO Table 27 - PREFIX DESCRIPTION Branch office where loan was originated Unique Account Number for loan. Unique Account Number for loan. At setup, the account an effect to as the Prefix which must be defined in PINFO Table 27 - PREFIX DESCRIPTION Branch office where loan was originated Unique Account Number is entered by the user, the first 2 numbers are referred to as the Prefix which must be defined in PINFO Table 27 - PREFIX DESCRIPTION Branch office where loan was originated Unique Account Number is entered by the user, the first 2 numbers are referred to as the Prefix which must be defined in PINFO Table 27 - PREFIX DESCRIPTION DISTRIBUTION Branch office where loan was originated Unique Account Number is entered by the user, the first 2 numbers are referred to as the Prefix which must be defined in PINFO Table 27 - PREFIX DESCRIPTION DISTRIBUTION DISTRIBUTION At setup, the account an unwer be prefix which must be defined in PINFO Table 27 - PREFIX DESCRIPTION DISTRIBUTION The original Loan's principal balance. Unless a revolver loan, the principal amount disbursed for this account can never be	Name Description Comments Constraints Display Only Unique Account Number for loan. Unique Account Number for loan. Unique Account Number for loan. Loan Master File CML# Loan NUMBER Pree Form Entry Branch office where loan was originated CMBR BRANCH Yes Branch office where loan was originated Branch office wh	Comments Constraints Maintenance Type Constraints Constraints Maintenance Type Constraints Constraints Maintenance Type Constraints Maintenance Type Constraints Constraints Maintenance Type Constraints Maintenance Type Constraints Constraints Maintenance Type Constraints Constraints Constraints Maintenance Type Constraints Constraints Constraints Maintenance Type Constraints Constraints Maintenance Type At setup, the account unumber is entered by the user, the first 2 numbers are referred to as the Prefix which must be defined in a PiNFO - User Maintained Constraints At setup, the account unumber is entered by the user, the first 2 numbers are referred to as the Prefix which must be defined in a PiNFO - User Maintained Constraints At setup, the account unumber is entered by the user, the first 2 numbers are referred to as the Prefix which must be defined in a PiNFO - User Maintained Constraints At setup, the account At setup, the account unumber is entered by the user, the first 2 numbers are referred to as the Prefix which must be defined in a PiNFO - User Maintained Constraints At setup, the account At setup, the account and the substitution as the prefix which must be defined in a piNFO - User Maintained Constraints Constraints At setup, the account and the substitution as the principal and the account and the pincipal and the principal and the pincipal and	Name Description Comments Constraints Maintenance Type TABLE ID Display Only Unique Account Number for loan. Unique Account Number for loan. The first 2 numbers are referred to as the Prefix, which must be defined in a PINFO table PINFO table Pract office where loan was originated Display Only At setup, the account numbers are referred by the user, the first 2 numbers are referred to as the Prefix which must be defined in a PINFO table PINFO table Pract office where loan was originated Display Only At setup, the account numbers are referred by the user, the first 2 numbers are referred to as the Prefix which must be defined in a PINFO - User Maintainec PINFO - User Maintainec Table Driven Entry PINFO - User Maintainec 21 Loan Master File CMOFF OFFICER Yes Loan Officer assigned to the account number is entered by the user, the first 2 numbers are referred by the u	Name Description Comments Constraints Maintenance Type TABLE ID for values Display Only Linique Account Number for loan. Unique Account Number for loan. The first 2 numbers are referred to as the Prefix, which must be defined in a PINFO Table Loan Master File CML# LOAN NUMBER Yes PINFO table Branch office where loan was originated Loan Officer assigned to the account. Identifies relationship that borrower has with employees of your organization Table Driven Entry PINFO - User Maintainec 21 Loan Master File CMERC EMPLOYEE RELATIONSHIP No Comments Constraints Maintenance Type TABLE ID for values Display Only All setup, the account numbers are referred to as the Prefix which must be defined in which mus	Comments Constraints Maintenance Type TABLE ID To values Comments Constraints C	Comments Constraints Maintenance Type TABLE ID For values





Questions

THANK YOU FOR YOUR TIME